

Description

Chemical abbreviation according to ISO 1043-1: POM Molding compound ISO 9988- POM-K, M-GNR, 02-003, GF26

POM copolymer

Injection molding type, reinforced with ca 26 % glass fibers; high resistance to thermal and oxidative degradation; reduced thermal expansion and shrinkage.

UL-registration for all colours and a thickness more than 1.57 mm as UL 94 HB, temperature index UL 746 B electrical 105 °C, mechanical 95 °C (tensile impact) and 100 °C (tensile).

Burning rate ISO 3795 and FMVSS 302 < 100 mm/min and a thickness more than 1 mm thickness.

Ranges of applications: For molded parts with very high strength and rigidity as well as higher hardness.

FMVSS = Federal Motor Vehicle Safety Standard (USA) UL = Underwriters Laboratories (USA)

Physical properties	Value	Unit	Test Standard
Density	1600	kg/m³	ISO 1183
Melt volume rate (MVR)	4	cm ³ /10min	ISO 1133
MVR test temperature	190	°C	ISO 1133
MVR test load	2.16	kg	ISO 1133
Water absorption (23°C-sat)	0.9	%	ISO 62

Mechanical properties	Value	Unit	Test Standard
Tensile modulus (1mm/min)	9200	MPa	ISO 527-2/1A
Tensile stress at break (5mm/min)	135	MPa	ISO 527-2/1A
Tensile strain at break (5mm/min)	2.5	%	ISO 527-2/1A
Tensile creep modulus (1h)	7700	MPa	ISO 899-1
Tensile creep modulus (1000h)	5400	MPa	ISO 899-1
Flexural modulus (23°C)	7800	MPa	ISO 178
Charpy impact strength @ 23°C	30	kJ/m²	ISO 179/1eU
Charpy impact strength @ -30°C	35	kJ/m²	ISO 179/1eU
Charpy notched impact strength @ 23°C	8	kJ/m²	ISO 179/1eA
Charpy notched impact strength @ -30°C	8	kJ/m²	ISO 179/1eA

Thermal properties	Value	Unit	Test Standard
Melting temperature (10°C/min)	166	°C	ISO 11357-1,-2,-3
DTUL @ 1.8 MPa	160	°C	ISO 75-1/-2
DTUL @ 8.0 MPa	125	°C	ISO 75-1/-2
Coeff.of linear therm. expansion (parallel)	0.4	E-4/°C	ISO 11359-2
Coeff.of linear therm. expansion (normal)	0.8	E-4/°C	ISO 11359-2
Flammability @1.6mm nom. thickn.	НВ	class	UL94
thickness tested (1.6)	1.57	mm	UL94
UL recognition (1.6)	UL	-	UL94
Flammability at thickness h	НВ	class	UL94

Printed: 01. May 2014 - Page: 1





Thermal properties	Value	Unit	Test Standard
thickness tested (h)	3.18	mm	UL94
UL recognition (h)	UL	-	UL94

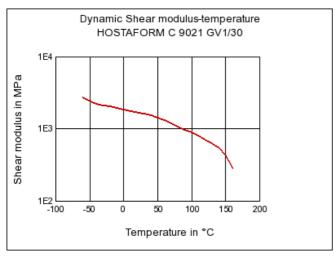
Electrical properties	properties Value		Test Standard	
Relative permittivity - 100 Hz	4.3	-	IEC 60250	
Relative permittivity - 1 MHz	4.3	-	IEC 60250	
Dissipation factor - 100 Hz	30	E-4	IEC 60250	
Dissipation factor - 1 MHz	60	E-4	IEC 60250	
Volume resistivity	1E12	Ohm*m	IEC 60093	
Surface resistivity	1E14	Ohm	IEC 60093	
Electric strength	40	kV/mm	IEC 60243-1	
Comparative tracking index CTI	600	-	IEC 60112	

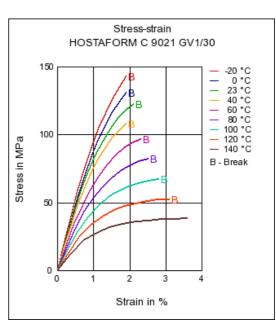
Test specimen production	Value	Unit	Test Standard
Processing conditions acc. ISO	9988	-	Internal

Rheological Calculation properties	Value	Unit	Test Standard
Density of melt	1350	kg/m³	Internal
Thermal conductivity of melt	0.215	W/(m K)	Internal
Specific heat capacity of melt	1810	J/(kg K)	Internal
Eff. thermal diffusivity	6.51E-8	m²/s	Internal
Ejection temperature	164	°C	Internal

Stress-strain

Dynamic Shear modulus-temperature

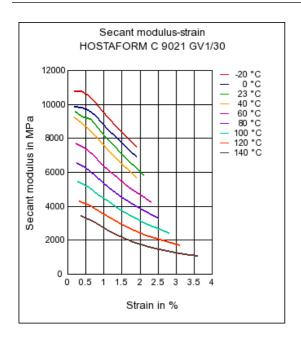




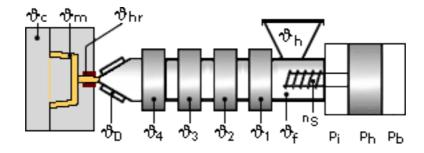




Secant modulus-strain



Typical injection moulding processing conditions



Pre Drying:

Necessary low maximum residual moisture content: 0.15%

Drying is not normally required. If material has come in contact with moisture through improper storage or handling or through regrind use, drying may be necessary to prevent splay and odor problems.

The product can then be stored in standard conditions until processed.

Drying time: 3 - 4 h

Drying temperature: 100 - 120 °C

Temperature:

	[∜] Manifold	^ϑ Mold	^ზ Melt	[∜] Nozzle	[∜] Zone4	[®] Zone3	^უ Zone2	^უ Zone1	[∜] Feed	[∜] Hopper	
min (°C)	190	80	190	190	190	190	180	170	60	20	
max (°C)	210	120	210	210	210	200	190	180	80	30	





Pressure:

	Inj press	Hold press	Back pressure	
min (bar)	600	600	0	
max (bar)	1200	1200	20	

Speed:

Injection speed: slow

Screw speed

ocicii speca						
Screw diameter (mm)	16	25	40	55	75	
Screw speed (RPM)	-	150	100	70	-	

Injection Molding

Standard injection moulding machines with three phase (15 to 25 D) plasticating screws will fit.

Melt temperature 190-230 °C Mould temperature 80-120 °C

Contact Information

Americas

Ticona North American Headquarters Product Information Service 8040 Dixie Highway

Florence, KY 41042

USA

Tel.: +1-800-833-4882
Tel.: +1-859-372-3244
email: prodinfo@ticona.com
Ticona on the web: www.ticona.com

Customer Service Tel.: +1-800-526-4960 Tel.: +1-859-372-3214 Fax: +1-859-372-3125

Europe

Ticona GmbH Information Service

Tel.: +49 (0) 180-5842662 (Germany) +49 (0) 69-30516299 (Europe)

Fax: +49 (0) 180-2021202 (Germany & Europe)

email: infoservice@ticona.de Internet: www.ticona.com

General Disclaimer

NOTICE TO USERS: Values shown are based on testing of laboratory test specimens and represent data that fall within the standard range of properties for natural material. These values alone do not represent a sufficient basis for any part design and are not intended for use in establishing maximum, minimum, or ranges of values for specification purposes. Colorants or other additives may cause significant variations in data values.

Properties of molded parts can be influenced by a wide variety of factors including, but not limited to, material selection, additives, part design, processing conditions and environmental exposure. Any determination of the suitability of a particular material and part design for any use contemplated by the users and the manner of such use is the sole responsibility of the users, who must assure themselves that the material as subsequently processed meets the needs of their particular product or use.



To the best of our knowledge, the information contained in this publication is accurate; however, we do not assume any liability whatsoever for the accuracy and completeness of such information. The information contained in this publication should not be construed as a promise or guarantee of specific properties of our products. It is the sole responsibility of the users to investigate whether any existing patents are infringed by the use of the materials mentioned in this publication.

Moreover, there is a need to reduce human exposure to many materials to the lowest practical limits in view of possible adverse effects. To the extent that any hazards may have been mentioned in this publication, we neither suggest nor guarantee that such hazards are the only ones that exist. We recommend that persons intending to rely on any recommendation or to use any equipment, processing technique or material mentioned in this publication should satisfy themselves that they can meet all applicable safety and health standards. We strongly recommend that users seek and adhere to the manufacturer's current instructions for handling each material they use, and

entrust the handling of such material to adequately trained personnel only. Please call the telephone numbers listed (+49 (0) 69 30516299 for Europe and +1 859-372-3244 for the Americas) for additional technical information. Call Customer Services for the appropriate Materials Safety Data Sheets (MSDS) before attempting to process our products.

The products mentioned herein are not intended for use in medical or dental implants.

© Copyright 2007, Ticona, all rights reserved. (Pub. 23-April 2014)

